M18 Inductive DC Proximity Switch AK1



Compact inductive proximity switch for DC operation

- ø18 x 50mm
- Shielded and unshielded models
- IP67 nickel-plated brass housing
- 2 / 3 wire DC
- Short-circuit protection
- LED status indicator 360° visible
- Additional cable exit options available

■ Nominal sensing range: Shielded 5mm

Unshielded 8mm

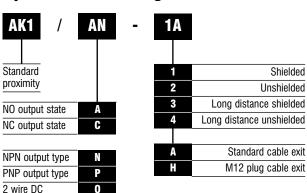
■ Long distance: Shielded 8mm

Unshielded 12mm

■ UL and CUL approved



Options and ordering codes



Specification

Model	AK1
Hysteresis	10% maximum
Repeatability	5%
Supply voltage	10-30 VDC
Ripple	10% maximum
Maximum consumption	20mA
Switching frequency	0.5kHz
Output type	NPN or PNP
Output state	NO or NC
Load current	≤ 400mA
Residual output voltage	1.2V max. IL=100mA
Leakage current	<10µA
Time delay before availbility	100ms
Output current limit	450-500mA
Short circuit protection	autoreset
Polarity reversal protection	yes
Inductive loads protection	yes
LED status indicator	yes (at the rear)
Insulation resistance	>1000mΩ to 1000VDC
Dielectric strength	1500VAC 50Hz for 1 min
Protection degree	IP67
Temperature range	-25° +70°C
Temperature drift	10% Sn
Housing material	nickel-plated brass
Front material	POM
Tightening torque	40 Nm max
Ambient humidity	35%-85% r.h.
Weight (approx.)	cable: 120g, plug: 60g

AK1/03/03 www.imopc.com

M18 Inductive DC Proximity Switch AK1

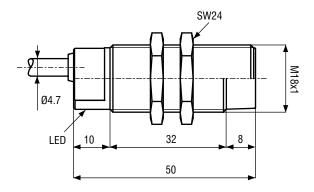


continued

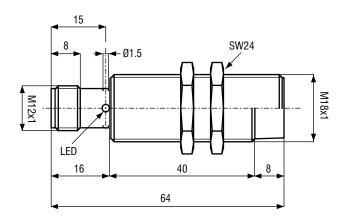
Dimensions (mm)

AK1/**-*A standard cable exit

Cable: ø4.75mm, 2m length 0.34mm² conductor section, PVC material

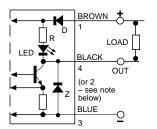


AK1/**-*H M12 plug cable exit

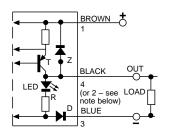


Output circuit - wiring connections

NPN output

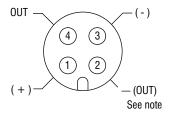


PNP output



NOTE: in case of combined load, i.e. resistive and capacitive, the maximum admissible capacity (C) is $1\mu\text{F}$ for maximum output voltage and current.

M12 plug - pin connections Cable exit option H



Other cable options:

Right angle cable Customised cables Please contact IMO for price and availability

NOTE: (pin connections): At present, all plug exit sensors have the output on pin 4. According to EEC Directives, the output of NC plug exit models will be changing to pin 2 (NO will remain on pin 4). A plug cable to match these NC sensors MUST be a 4-wire type as 3-wire cables are connected to pins 1, 3 and 4 – contact IMO to check stock types.

AK1/03/03 www.imopc.com