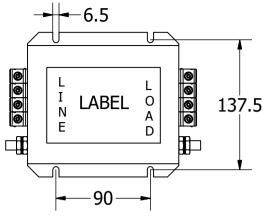
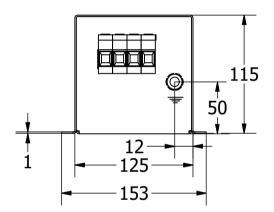
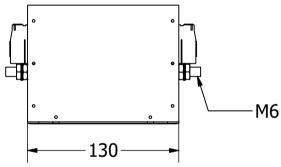
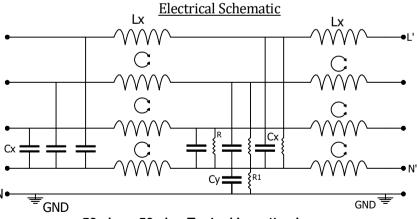
Mechanical Details









SPECIFICATION

- 1) RATED VOLTAGE (MAX): 36 AMP,480/520 VAC 50-60HZ;
- 2) Hi-pot RATING (ONE MINUTE): LINE TO GROUND: 2750 VDC LINE TO LINE: 1300 VDC
- 3) MAXIMUM LEAKAGE LINE TO GROUND: 10.7mA @520 VAC 60 Hz;
- 4) CLIMATE CLASS: 25/100/21

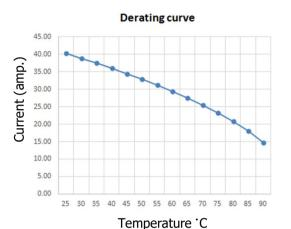
TEMPRATURE RANGE: -25°C to +100°C

OVERLOAD CURRENT: 1.5x Rated ct. for 1 min.

50 ohm - 50 ohm Typical Insertion Loss

FREQUENCY MHZ	0.01	0.1	0.5	1.0	2.0	5.0	10
COMMON DB	2	47	63	51	41	30	21
DIFFERENTIAL DB	27	69	65	56	46	29	9

NOTES: UNLESS OTHERWISE SPECIFIED				
1	TOLERANCE TO BE ± 1.0mm.			
2	ALL DIMENSIONS ARE IN MM			
3				



PRODUCT LABEL



THIRD ANGLE PROJECTION

SINGLE PHASE SINGLE STAGE FILTER

PART NO.

EN328 EN328H-36-T