RoHS Compliant Pb - Lead Free


Ltr	Revisions	Date	Appr

Electrical Specifications:

Frequency Range		12.000 to 52.000	MHz	
Mode of Oscillation Fundamental		12.000 to 52.000	MHZ	
	Standard	±30	DDM Mass	
		±25		
Frequency Tolerance at 25°C	Ontional	±20	PPM Max (Note 1)	
	Optional	±15	(NOLE I)	
		±10		
	Standard	±50		
		±30]	
Frequency Stability over		±25	PPM Max	
Temperature Range	Optional	±20	(Note 1)	
		±15		
		±10*		
Operating Temperature Bongs	Standard	-10 to +70		
Operating Temperature Range —	Extended	-40 to +85	°C	
Storage Temperature Range		-55 to +125		
Aging		±3	PPM Max/Year	
Load Capacitance		7 to 32 and Series Resonance		
Shunt Capacitance		5.0	- pF	
Equivalent Series Resistance (ESR)	See ESR Table Ohn		
Drive Level	_	100	uW Max	
Insulation Resistance		500 at at 100 Vdc ± 15 Vdc	M Ohm	

Frequency Range and ESR Values:

Frequency Range in MHz	ESR Ohm Max	Mode of Operation
12.000 to 29.900	100	Fundamental
30.000 to 52.000	50	Fundamental

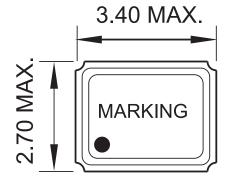


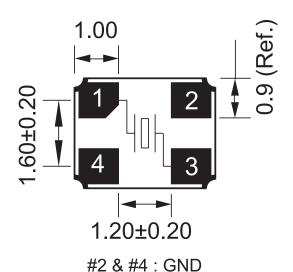
Specification Title:

Microprocessor Crystal Unit Low Profile 2.5 x 3.2 millimeter Surface Mount General Product Specification

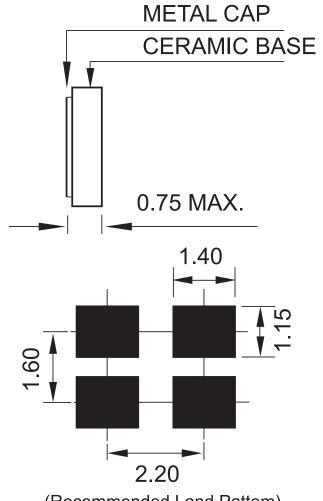
Part Number: C3E Series

Mechanical Outline:





Bottom



(Recommended Land Pattem)

Package is Seam Sealed Ceramic-Metal. Dimensions are millimeters.

Page: **C3E Series** 2/4 Date: May 1, 2013 P/N:

Carrier Tape Dimensions: 1.5 Dia 2.0 4.0 1.75 5.5 12.0 1.2 Direction of Feed -Dimensions are millimeters. **Solder Reflow Characteristics:** 260°C 10 seconds max **Temperature** (2 times max) 230°C 150°C 50±20 seconds 120±20 seconds Reflow Area Cooling Pre-heat Area Time (seconds) Page: **C3E Series** 3/4 Date: May 1, 2013 P/N:

How to build a Part Number:

Series		С	Parameter
Package		3E	3.2 x 2.5 mm
		-	
Frequency		12.000 to 52.000	MHz
		-	
		7	7 pF
			10 pF
		12	12 pF
l and Cr	l and Compaitemen		16 pF
Load Capacitance		18	18 pF
		20	20 pF
	,		32 pF
		S	Series
	-	-	
	Standard	30	±30 PPM
Frequency Tolerance		25	±25 PPM
l	Option -	20	±20 PPM
(Note 1)		15	± 15 PPM
		10	±10 PPM
	Standard	50	±50 PPM
		30	±30 PPM
Frequency Stability		25	±25 PPM
(Note 1)	Option	20	±20 PPM
		15	±15 PPM
		10	±10 PPM*
		-	
Temperature Range	Standard	See Notes	-10 to +70 °C
Temperature Range	Extended	Х	-40 to +85 °C
		-	
	Packaging	R	Tape and Reel

Part Number Example:

C3E-32.768-18-3050-X-R

C3E- 2.5 x 3.2 mm SMD Seam Seal Crystal Unit

32.768 MHz Nominal Frequency

18 pF Load Capacitance

3050: ±30 PPM Frequency Tolerance and ±50 PPM Frequency Stability

Fundamental Mode

X: -40 to +85° C Temperature Range

R: Tape and Reel Packaging

Notes:

- 1- Frequency Tolerance and Stability options are limited due to physical size.
 - * ±10 PPM Temperature Stability is only available from -30 to +85° C.
- 2- Standard Temperature Range does not need to be included in Part Number description.
- 3- Product is shipped in Tape and Reel configuration. Each reel contains 3000 pieces.
- 4- Quantities less than 3000 are shipped bulk in ESD pouches.
- 5- Specification subject to change without notice.

Page:	4/4	Date: May 1, 2013	P/N:	C3E Series	